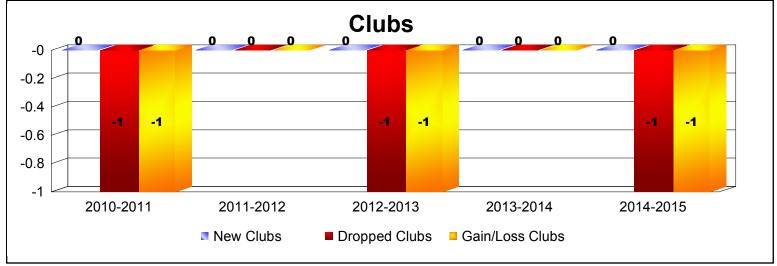
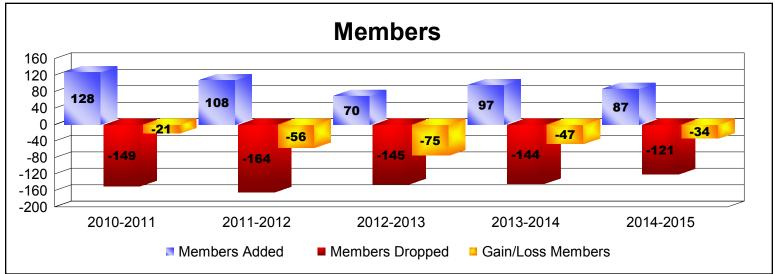
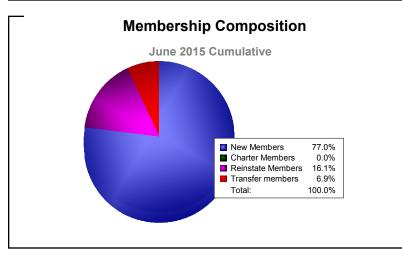
District 11 E2

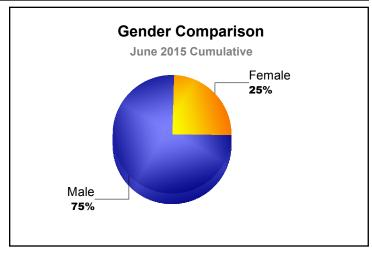
As of June 2015 Cumulative

Year	New Clubs	Dropped Clubs	Gain/ Loss Clubs	New Members	Charter Members	Reinstate Members	Transfer Members	Total Member Added	Total Members Dropped	Gain/ Loss Members
2010-2011	0	-1	-1	106	0	16	6	128	-149	-21
2011-2012	0	0	0	92	0	7	9	108	-164	-56
2012-2013	0	-1	-1	61	1	7	1	70	-145	-75
2013-2014	0	0	0	87	0	7	3	97	-144	-47
2014-2015	0	-1	-1	67	0	14	6	87	-121	-34
Average	0	-1	-1	83	0	10	5	98	-145	-47









MBR0065 Page 1 of 1 7/23/2015 9:07:31AM